Syncrowave[®] 200

Issued November 2005 • Index No. AD/4.4

TIG/Stick Welding **Power Source**



Quick **Specs**

Light Industrial Applications Light Metal Fabrication Maintenance/Repair Operations Light Manufacturing Automotive Repair

Processes

TIG (GTAW) Welding Stick (SMAW) Welding Pulsed TIG (GTAW-P) Welding Input Power Requires 1-Phase Power Amperage Range 5-200 A Rated Output 150 A at 26 V, 40% Duty Cycle Weight Base Model: 238 lb (108 kg) Runner: 271 lb (123 kg)

The Power of Blue[®].

Hobbyist

Vocational Training

Squarewave output with AC balance control features adjustable penetration and cleaning action while increasing arc stability on various aluminum alloys, and helps eliminate tungsten spitting and arc rectification.

NEW! Cable management system uses dual cable hangers and foot control storage conveniently attach to the power source side panels to allow all weld cables and the remote foot control to be neatly stored, preventing torch, cable or remote damage.

NEW! Syncro Start[™] allows the operator to choose from three different starting conditions to optimize the application (Soft/Standard/Hot).

NEW! Runner has low cylinder rack to eliminate the need for lifting when changing gas cylinders.

Fan-On-Demand[™] improves power efficiency and reduces noise and maintenance by lessening the amount of airborne contaminants pulled through the machine.

Adaptive Hot Start[™] for

Stick arc starts automatically increases the output amperage at the start of a weld should the start require it. Prevents the electrode from sticking and creating an inclusion.

NEW! Weldcraft® WP1712SFDI50

TIG torch. 150 A, air-cooled torch features super flex (SF) braided nylon power cable for maximum flexibility.



NEW! Auto-Postflow protects the weld end zone and electrode by optimizing postflow time based on welding amperage - for adequate shielding every time without waste and no need for adjustment.

NEW! Dual digital meters with alpha-numeric displays allow for guick and easy viewing and preset values for voltage, amperage and other key variables. Allows for greater accuracy and repeatability in the welding procedure.

NEW! Built-in pulse control enhances weld bead and puddle control for improved appearance and quality — reduce burn through, coordinate the addition of filler material, and reduce the warping effects of distortion by reducing the average heat input.

NEW! 115 V auxiliary power receptacle is conveniently located on the front panel, allowing for operation of a Coolmate[™] torch coolant system or other small tools.

Arc hour/cycle counter records actual welding time and number of arc starts.

> DIG control allows the arc characteristics to be changed for specific applications and electrodes. Lower the DIG setting for smooth running electrodes like E7018 and increase the DIG setting for stiffer, more penetrating electrodes like E6010.



Power source is warranted for 3 years, parts and labor. Original main power rectified parts are warranted for 5 years.



Miller Electric Mfg. Co. An Illinois Tool Works Company 1635 West Spencer Street Appleton, WI 54914 USA

Syncrowave

200 Runner

International Headquarters

Phone: 920-735-4505 USA FAX: 920-735-4134 Canadian FAX: 920-735-4169 International FAX: 920-735-4125 Web Site www.MillerWelds.com



MADE IN

APPLETON, WI

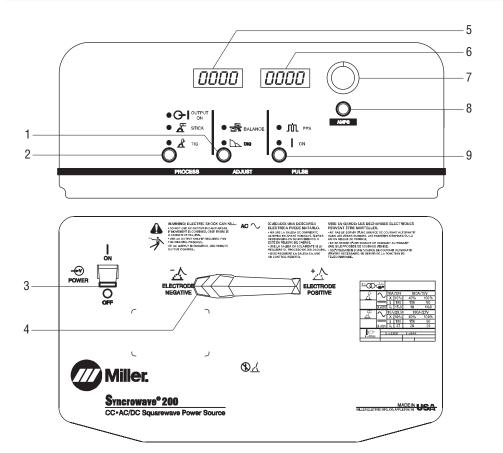
Specifications (Subject to change without notice.)



Input Power	Rated Output at 40% Duty Cycle	Welding Amperage Range	Max. Open- Circuit Voltage	Amps Input at Rated Output, 50/60 Hz	KVA	ĸw	Dimensions	Net Weight
208-230 V	150 A at 26 V	5–200 A	80	54	12.3	6.0	H: 30-1/8 in (765 mm)	238 lb
460 V				27	12.52	6.0	W: 21-1/8 in (537 mm) D: 21-1/2 in (546 mm)	(108 kg)
575 V				22	12.35	6.0		

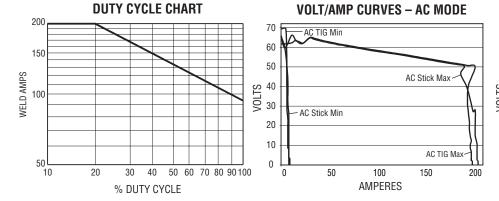
Certified to both the Canadian and U.S. Standards for welding equipment.

Control Panel



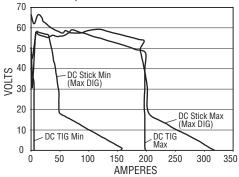
- 1. Balance/DIG Pushbutton Control
- 2. Process Pushbutton Control
- 3. Power Switch
- 4. Polarity Switch
- 5. Voltmeter and Parameter Adjust
- 6. Ammeter and Parameter Adjust
- 7. Encoder Adjustment Control
- 8. Main Amps Pushbutton (Amperage Control)
- 9. Pulse Pushbutton Control

Performance Data



Miller.





Genuine Miller Accessories

Runner® Package

Syncrowave® 200 Runner

#907 308-01-1 208 – 230 V, 50/60 Hz **#907 309-01-1** 460/575 VAC, 50/60 Hz Includes Syncrowave 200, No. 39 running gear, 150 amp WP1712SFDI Weldcraft torch with quick-connect, 12 ft (3.7 m) work cable with clamp and quick-connect, electrode holder with quick-connect, RFCS-14 remote foot control with 20 ft (6 m) cord, gas regulator and gas hose. *Primary cord is included with 208–230 V model only.*

Remote Controls



RFCS-14 HD Foot Control #194 744 For all Miller solid-state power sources after serial

number JK674521. This new design increases stability with a larger base and durability with a heavier cord. Maximum flexibility is accomplished with a reconfigurable cord that can exit the front, back or either side of the pedal. Foot pedal provides remote current and contactor control. Includes 20 ft (6 m) cord and 14-pin plug.



RCCS-14 Remote Contactor and Current Control #043 688 14-pin plug For all Miller solid-state power sources after serial number JK674521. North/south rotary-motion fingertip control fastens to TIG torch using two Velcro® straps. Great for applications that require a finer amperage control. Includes 26.5 ft (8 m) control cord.



RCC-14 Remote Contactor and Current Control #151 086 14-pin plug For all Miller solid-state power sources after serial number JK674521. Side-to-side (east/west) rotary-motion fingertip control fastens to TIG torch using two Velcro® straps. Great for production or contractors that need quick ramp-up. Includes 26.5 ft (8 m) control cord.



RMLS-14 Switch #129 337

For all Miller solid-state power sources after serial number JK674521. Momentaryand maintained-contact rocker switch for contactor control. Push forward for maintained contact and backward for momentary contact. Includes 26.5 ft (8 m) cord and 14-pin plug.



RMS-14 On/Off Control #187 208

For all Miller solid-state power sources after serial number JK674521. Momentarycontact switch for contactor control. Rubber-covered pushbutton dome switch ideal for repetitive on-off applications. Includes 26.5 ft (8 m) cord and 14-pin plug.



RHC-14 Hand Control #129 340

Miniature hand control for remote current and contactor control. Dimensions:

4 x 4 x 3-1/4 in (102 x 102 x 82 mm). Includes 20 ft (6 m) cord and 14-pin plug.

Water Coolant Systems

For more information, see the Miller Coolant Systems literature sheet, Index No. AY/7.2.

Coolmate^{••} **3 #043 007** 115 VAC For use with water-cooled torches rated up to 500 amps. Unique paddle-wheel indicator, external filter and easy-fill spout.

Low-Conductivity Coolant #043 810 Sold in cases of four 1-gallon recyclable plastic bottles. Miller coolants contain a base of ethylene glycol and deionized water to protect against freezing to -37°F (-38°C) or boiling to 227°F (108°C). Also contains a compound that resists algae growth.

Running Gear and Covers



No. 39 Running Gear #300 009

Includes low cylinder rack, two 8 in (203 mm) wheels and two 4 in (102 mm) casters. Two compartments have been integrated for filler materials and will accommodate one gas cylinder up to 60 in (152 cm) high measuring 9 in (23 cm) in diameter.

Protective Cover #300 059

Heavy-duty, water- and mildew-resistant. Protects and maintains the finish of the welder.

TIG (GTAW) Torches



Weldcraft® TIG Torches The Weldcraft line of TIG torches complements the most popular TIG power source line available today. The Weldcraft

torch line includes both air-cooled and water-cooled models. Available with genuine Weldcraft parts.

Water-Cooled Torch #WP2025RM Requires adapter #195 380.

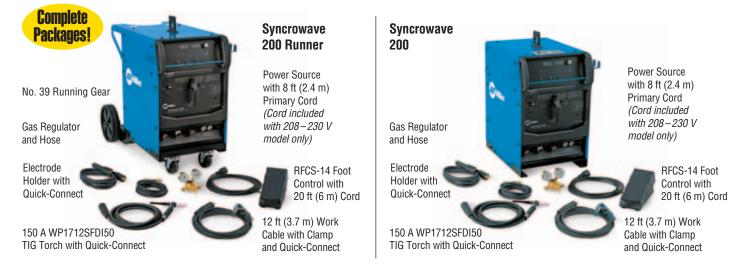
Water-Cooled TIG Torch Adapter #195 380

TIG (Gas Tungsten Arc Welding) Handbook #170 555

To order, call the Miller Literature Distribution Center at 1-920-751-2120, or FAX 1-920-751-2121. A comprehensive, text on all aspects of the TIG process.



Package Components



Ordering Information

Equipment and Options	Stock No.	Description	Qty.	Price
Syncrowave® 200	#907 308 #907 309	208-230 V, 50/60 Hz 460/575 VAC, 50/60 Hz		
Syncrowave® 200 Runner	#907 308-01-1 #907 309-01-1	208-230 V, 50/60 Hz 460/575 VAC, 50/60 Hz		
Running Gear and Covers				
No. 39 Running Gear	#300 009			
Protective Cover	#300 059			
Remote Controls				
RFCS-14 HD	#194 744	Heavy-duty foot control		
RCCS-14	#043 688	North/south fingertip control		
RCC-14	#151 086	Side-to-side fingertip control		
RMLS-14	#129 337	Momentary/maintained rocker control		
RMS-14	#187 208	Momentary rubber dome switch		
RHC-14	#129 340	Miniature hand control		
Coolant Systems				
Coolmate™ 3	#043 007	115 VAC coolant system		
Low-Conductivity Coolant	#043 810			
Coolant System Hoses				
TIG Accessories				
Water-Cooled Torch #WP20		Requires adapter #195 380		
Water-Cooled TIG Torch Adapter	#195 380			
Air-Cooled Torch	#WP1712SFM #WP1725SFM	12 ft (3.7 m) replacement torch 25 ft (7.6 m) replacement torch		
Flow-Thru Air-Cooled TIG Torch Adapter	#194 722			
Consumables, Tungsten				
Gas Cylinder				
Stick Accessories				
Stick Electrodes				
Educational Resources				
TIG (Gas Tungsten Arc Welding) Handbook	#170 555			
TIG Calculator	#171 086			
Date:		Tatal	Quoted Price:	1



Distributed by: